


Starting Reception!

This booklet is all about your new Reception Class at All Saints.

Your new school.....










When you arrive you will enter through your classroom door on the Reception playground. This is also where you will be collected from at the end of the day.





R1 door R2 door

When you arrive, you will hang your school bag and coat on your peg, which will be labelled with your name and a special picture.





This is the trolley where you will put your lunch box and water bottle.

This is your classroom – R1



















This is your classroom – R2
















This is the hall where we eat our lunch, go to assembly and have our PE lessons.



We look forward to welcoming you in September!



Preparing your child for Reception!

Read through the 'Starting Reception' booklet with your child so they become familiar with what their new learning environment looks like and who their new teachers are.

Here are some ideas for games and activities which support your child in being ready for learning in Reception.....

Help your child to hold a pencil correctly and practise writing their name. Please see letter formation sheet attached.







Encourage your child to notice and point out numerals when out and about.







Encourage counting at every opportunity for e.g How many fish fingers on the plate, how many blocks are in a tower, how many cars you spot driving past, count stairs as you climb.





